Security & Electronic Technologies GmbH

A - 2544 Leobersdorf - Aumühlweg 3 - Austria



Product Information

SECU SPD SENSOR

Tilt sensors allow to detect position or inclination

The SPD sensor from SECU-TECH can be installed inside the (x) area, if the power supply is intrinsically safe.

2 different SPD sensors are available:

SPD M-Sensor - Tilt Manlid Sensor

(Art. Nr.: ST003025)



12,5 x 3,5 x 3,5 cm (I,w,h) cable length: usually 13m Switch operation: ~15° Output signal: passive Namur


according to EN 15208 SPD D-Sensor – Tilt Door Sensor

(Art. Nr.: ST003026)



8 x 6 x 3 cm (l,w,h) cable length: usually 6m Switch operation: ~15° Output signal: passive Namur

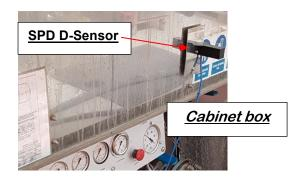
Possible mounting position for using the SPD sensor as MANLID sensor:



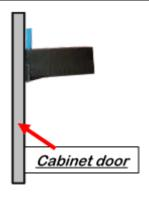




Possible mounting position for using the SPD sensor as **DOOR sensor for a cabinet box**:



Side view:



Security & Electronic Technologies GmbH

Tel: +43 2256 20177-0

Fax: +43 2256 20177-11



A - 2544 Leobersdorf

Austria

office@secu-tech.at